A PILOT CLINICAL STUDY SHOWED CONSUMPTION OF TWO DIETARY SUPPLEMENTS FOR 12 WEEKS SIGNIFICANTLY INCREASED SEVERAL TYPE OF WHITE BLOOD CELL COUNTS

Kimberly Purdy Lloyd M.S., Hitendra Shah M.D., Edward Andujar M.D., J. B. Spalding Ph.D.

American College of Nutrition 57th Annual Conference Translational Nutrition: The Science of Personalized Nutrition, Nov. 2016, San Diego, CA

ABSTRACT

Background: Dietary supplements can include food ingredients not normally consumed regularly in the standard Western diet and may clinically support health benefits for individuals.

Objective: A proof-of-concept study evaluated a proprietary blend containing vitamin C with carrier, medicinal mushrooms, and fruit extracts high in bioflavonoids (IMMUNE***, LifePharm® Inc., Lake Forest, CA). Another group took vitamin C formula with a proprietary supplement of a fertilized avian egg powder with pea and fish protein (Laminine®, LifePharm Inc., Lake Forest, CA) to evaluate effects on clinical white blood cell counts.

Method: Ten subjects selected from Wellness Medical Clinic, Diamond Bar, CA were investigated by two Primary Care Medical Doctors. Criteria selection recruited subjects (18-85 yrs.) in good general health, normal vital signs and no disease symptoms. Subjects were excluded from taking other dietary supplements 2 weeks prior to the baseline blood draw and for 12 weeks on the supplementation regimens. Subjects signed voluntary consents after instructed in supplement ingredients, regimen and clinical procedure. Subjects' total white blood cells, natural killer cells, B cells and T cells were evaluated. Group 1 (n=3) took two placebos daily, Group 2 (n=4) took two vitamin C tablets daily and Group 3 (n=3) took two vitamin C tablets with two egg supplements daily. Sample sizes were small. Clinical white blood cell counts (cells/µl) show a wide range for normal, high and low cell counts, however statistical analyses were accomplished using selective statistical formulas for small sample groups. Although some tests showed large standard deviations because of the broad range of cell counts, data were generated to show probabilities of less than 0.05 and reported.

Results: The group taking vitamin C formula alone showed a significant increase in total white blood cells (p=0.013) and a highly significant increase in T Cells (p=0.0093). The vitamin C and egg supplemented group showed significant increase in B cells (p=0.0139). The group taking vitamin C alone (Group 2) was compared to group taking vitamin C with egg supplement (Group 3) and showed a highly significant increase (p=0.0059) in B cells. Natural killer cells differences were not statistically significant in any group.

Conclusion: A proprietary immune support formula significantly increased total white blood cells and T cells. When a supplement of proprietary egg was added to the vitamin C regimen, B cells resulted in a highly significant increase, showing a possible enhancement effect. Both supplements indicated support to immune cells worth pursuing with a larger study.

OBJECTIVE

A pilot study evaluated two dietary supplements. One of the supplements contains a proprietary blend of a vitamin C with a lipid carrier, medicinal mushrooms and fruit extracts high in bioflavonoids (IMMUNE***, LifePharm® Inc., Lake Forest, CA). The other supplement is a proprietary blend of a fertilized avian egg powder blended with vegetable (pea) and fish proteins (Laminine®, LifePharm Inc., Lake Forest, CA). The pilot study was designed to evaluate the clinical effects on white blood cells in subjects consuming the IMMUNE**** supplement for 12 weeks. Another clinical group took the IMMUNE**** supplement together with the Laminine supplement for 12 weeks to observe effects on a standard clinical white blood cell count.

INTRODUCTION

Numerous interests in healthcare today focus on the state of the human body concerning its ability to ward off unhealthy conditions and function optimally during all the years of life including during the aging process. Numerous fruits, berries, mushrooms and herbs contain antioxidants now recognized for fighting an array of inflammatory conditions. Today's physician focuses with his patients on diet, weight management, exercise, preventive measures, vitamin and mineral supplementation and specific nutritional components, such as bioflavonoids and antioxidants for the value these play in overall health.

An aging population presents important challenges for patients and physicians. The presence of inflammation can contribute to an accelerated aging process, comorbidities (unhealthy conditions existing simultaneously), oxidative stress and increased prevalence of chronic pain. Individuals and physicians are increasingly looking to the potential contribution of natural products and how they may help with numerous health issues including inflammatory conditions. 1,2 Chronic inflammation can arise from viral or microbial infections, antigens in the environment, autoimmune reactions, or the continual activation of inflammatory molecules. The inflammatory process involves cascades of molecular and cellular signals in the transition from acute to chronic inflammation. Inflammation has been linked to bowel disorders, joint health, obesity, abnormal blood sugar regulation, cellular mutations, and memory and coanitive decline. Large scale observational studies have linked chronic inflammation to unhealthy aging phenotypes, depressive symptoms and cardiovascular risk factors.





Often inflammation is considered something to get rid of and is generally treated with medications to alleviate pain, swelling or stiffness. Primary treatment options, such as nonsteroidal anti-inflammatories are used to relieve discomfort but these are not without adverse effects. ¹ Non-steroidal anti-inflammatory agents are known for their gastrointestinal adverse side effects and close monitoring is necessary in vulnerable populations such as the elderly. In addition anti-inflammatory agents also disable the body's natural ability to detoxify, repair and protect itself. ¹ Because of these factors, some individuals and physicians are moving towards natural approaches for improving immune function, modulating normal inflammatory responses and eliminating pharmaceutical agents. ¹

Two dietary supplements produced in certified Good Manufacturing Practices (GMP) facilities, which were quality controlled, were formulated with substantiated naturally derived ingredients showing safety and efficacy.

METHODS

Laminine® (LifePharm® Inc. Lake Forest, CA) contains a proprietary, unique fertilized domestic avian egg extract. The farming conditions provide a cage-free, natural environment and quality feed for growing healthy chickens. The incubation temperature, harvesting time, extraction procedure and proprietary hygienic air drying technique are unique to this egg product as far as producers know and as reported in the literature. The free flowing egg powder has recently been assayed for positive identification of several specific bioactive growth factors and chondroitin indicating the undenatured state of the egg mixture (unpublished data, Aleksander Hinek, 2016). The bioactive egg makes up a substantial part of a blend of the dietary supplement, which also contains fish protein powder and vegetable protein powder (primarily pea) providing a full range of essential and nonessential amino acids among the other natural components.

INGREDIENTS IN IMMUNE***



IMMUNE*** (LifePharm Inc., Lake Forest, CA) is a proprietary blend containing 500mg vitamin C, which has been blended with lipid metabolites providing a more bioavailable form of ascorbate than calcium ascorbate or ascorbic acid, and remains in circulation in the blood at higher levels than these other forms. The formula contains three traditional medicinal mushrooms Reishi (Ganoderma lucidum), Maitake (Grifola frondosa) and Turkey Tail (Coriolus versicolor), studied for immune enhancing properties traditionally referred to as adaptogens. It contains berries of Camu Camu and

Acerola, which contain vitamin C, bioflavonoids, polyphenols, anthocyanidins, quercitin and other phytochemicals. Ashwagandha, Sea Buckthorn and Pomegranate fruit extracts contain antioxidants and plant phytochemicals.

Ten subjects selected from the Wellness Medical Clinic in Diamond Bar, CA were investigated by two Primary Care Medical Doctors. Criteria selection recruited subjects (18-85 yrs.) in good general health, normal vital signs and no disease symptoms. Subjects were excluded from taking





One of each in the morning and one of each in the evening

other dietary supplements 2 weeks prior to the baseline blood collection and for the 12 weeks while on the supplementation regimens. Subjects signed voluntary informed consent forms after instructed in supplement ingredients, regimen and clinical procedure accordingly to the rules of Helsinki. Subjects' total White Blood cells, Natural Killer cells, B cells and T cells were evaluated (Quest Diagnostics, Diamond Bar, CA) before starting supplement regimens and after the 12-week period.

Group 1 (n=3) took two placebos daily (calcium), Group 2 (n=4) took two IMMUNE*** tablets daily, and Group 3 (n=3) took two IMMUNE*** tablets with two Laminine supplements daily for 12 weeks. All groups were instructed to consume respective supplement tablets divided equally in the morning and evening.

A blood sample was collected before supplementation and after 12 weeks of supplementation, then evaluated for total White Blood cells, B cells, T cells and Natural Killer cells. White blood cells and the subset values were reported from the clinical lab reports generated for each subject.

RESULTS

Sample sizes were small (n=3 or 4) for treated groups. Clinical white blood cell counts (cells/µl) show a wide range for normal, high and low cell counts; however, statistical analyses were accomplished using selective statistical t formulas for small sample groups. Although some tests showed large standard deviations because of the broad range of cell counts, data was generated to show probabilities of less than 0.05 and reported. Data was evaluated for before and after 12 weeks of supplementation with the IMMUNE*** supplement for significant changes. The group consuming both the IMMUNE*** and Laminine supplements were compared to baseline before consuming any product and were evaluated for statistical significant differences observed between the group taking IMMUNE*** vs. the group taking IMMUNE*** and Laminine. Normal ranges of White Blood cells are reported in Table 1 for reference standards.

Normal Ranges of Serum Levels of White Blood Cells (cells/microliter)

TOTAL CELLS	CELLS/µL
TOTAL WHITE BLOOD CELLS	850 - 3,900
B CELLS	110 - 660
T CELLS	840 - 3,060
NATURAL KILLER CELLS	70 - 760

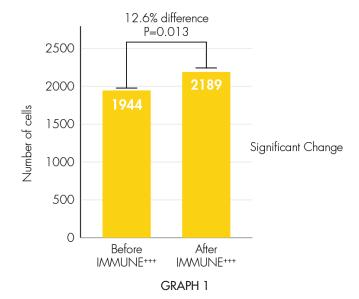
TABLE 1

Although Group 1 took placebo tablets there were no observable significant changes. Because of the limited sample sizes, J.B. Spalding Ph.D., statistician, chose to analyze treated groups' values against each groups' baseline values for White Blood cells, B cells, T cells and Natural Killer cells rather than evaluating against the placebo group.

The subjects consuming IMMUNE*** supplements for 12 weeks (Group 2) showed a 12.6% increase in total White Blood cells as compared to baseline (before IMMUNE***), which was significant with a p=0.013 (Graph 1).

IMMUNE*** SUPPLEMENTED GROUP SHOWED A SIGNIFICANT INCREASE IN NUMBER OF WHITE BLOOD CELLS

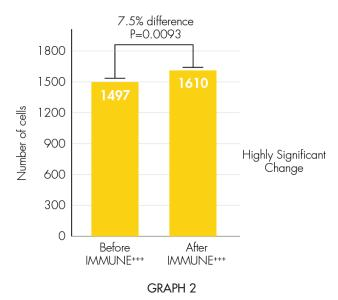
Subjects consumed 2 tablets/day for 12 weeks (n=4)



The subjects consuming IMMUNE*** supplements for 12 weeks showed an increase of 7.5% in T cells as compared to baseline, which was highly significant with a p=0.0093 (Graph 2).

IMMUNE*** SUPPLEMENTED GROUP SHOWED A HIGHLY SIGNIFICANT INCREASE IN NUMBER OF T CELLS

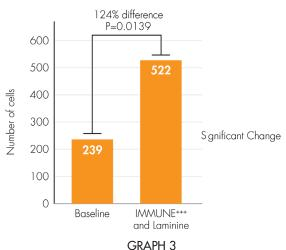
Subjects consumed 2 tablets/day for 12 weeks (n=4)



The subjects consuming IMMUNE*** together with the Laminine supplement (Group 3) showed a 124% average increase in B cells compared to the subjects' baseline, which was a significant change with a p=0.0139 (Graph 3).

IMMUNE*** AND LAMININE SUPPLEMENTED GROUP SHOWED A SIGNIFICANT INCREASE IN NUMBER OF B CELLS

Subjects consumed 2 IMMUNE*** tablets and 2 Laminine capsules per day for 12 weeks (n=4)



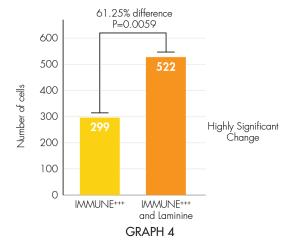
The subjects consuming IMMUNE*** together with Laminine (Group 3) showed a 61.25% average increase in B cells compared to the IMMUNE*** supplemented group which was highly significant with a p=0.0059 (Graph 4). This observation showed when Laminine was added to the regimen of IMMUNE*** consumption, it provided an additional benefit to the immune stimulating activity of the IMMUNE*** supplement.

The subjects consuming IMMUNE*** along with Laminine (Group 3) showed a 29% average increase in total White Blood cells compared to the IMMUNE*** supplemented group, which was trending towards significance with a p=0.0765. This graph was included to show relevance to a possible trend of the enhancement effect of adding Laminine to the IMMUNE*** product.

Natural Killer cell differences were not statistically significant in any single, supplemented group or compared to each other.

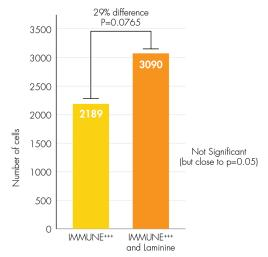
IMMUNE*** AND LAMININE SUPPLEMENTED GROUP SHOWED A HIGHLY SIGNIFICANT INCREASE IN B CELLS COMPARED TO GROUP SUPPLEMENTED WITH IMMUNE*** ONLY

Subjects consumed 2 IMMUNE*** tablets and 2 Laminine capsules per day for 12 weeks (n=4)



IMMUNE*** AND LAMININE SUPPLEMENTED GROUP SHOWED A TREND TOWARDS INCREASING WHITE BLOOD CELLS COMPARED TO GROUP SUPPLEMENTED WITH IMMUNE*** ONLY

Subjects consumed 2 IMMUNE*** tablets and 2 Laminine capsules per day for 12 weeks (n=4)



GRAPH 5

DISCUSSION

In this pilot study the immune support formula (IMMUNE+++) increased the total number of White Blood cells compared to baseline after 12 weeks consumption of two capsules per day (P=0.013). In addition, the number of T cells was increased from baseline consuming the IMMUNE+++ supplement (P=0.0093). These results indicated that IMMUNE+++ supplementation supported slight proliferation of total White Blood cells and T cells to more optimal levels, but within the normal ranges for healthy cell levels.

Subjects supplementing with both IMMUNE*** and Laminine showed an increase in total number of B cells, the largest subset of White Blood cells and responsible for antibody formation.

When the group supplemented with IMMUNE*** only was compared to the group supplemented with both IMMUNE*** and Laminine, the B cells were higher in the group supplemented with both products (P=0.0059 a highly significant change). These results indicated that consuming the Laminine supplement with the IMMUNE*** supplement showed an additional, possibly even synchronistic effect on the production of B cells.

CONCLUSION

For many years it is recognized that there is a relationship between the health of an individual's immune system and a lowered risk for numerous adverse health conditions. The immune system has a variety of functions to recognize, signal, inactivate and engulf cellular debris, antigens and mutated cells. White Blood cells are made in the bone marrow similar to Red Blood cells, but their life spans only last for several days as compared to Red Blood cells, which are renewed in approximately three months. The lifespan of Neutrophils has been shown to be about 5 days in one recent study.3 With such rapid turnover and relatively short circulating times, White Blood cells need all the fortification possible to continue to replicate and function optimally.³ Support for the immune system cells may be met by nutritionally fortifying the diet by providing adequate vitamin C, antioxidants, bioflavanoids, polyphenols, and such components as beta-glucans. As the Laminine supplement contains amino acids and proteins from the fertilized egg and other protein powders it may also be supplying necessary nutrients for cellular structures. The LifePharm fertilized egg extract has numerous components such as phospholipids, growth factors, peptides, unique antioxidants, enzymes and other nutrients which may be important for metabolic and mitotic functions of immune cells.

When subjects have selectively consumed certain berries, fruits or specific nutrients they have shown slight but significant increased White Blood cell populations within normal ranges. Some studies indicated positive immunomodulatory effects and improved antioxidant status when consuming natural fruits, berries or mushrooms. A.5.6.8 This may be considered a positive achievement as the bone marrow is actively producing immune cells constantly.

IMMUNE*** contains polysaccharides from the fruiting bodies of mushrooms from the classification of basidiomycetes which are traditional, medicinal mushrooms. These are now being extensively investigated for functions showing enhanced immune cell responses, anti-mutagenic activity and for immune support following chemotherapeutic treatments. The active polysaccharides are glucans extending from homopolymers to highly complex heteropolymers of the same basic $\beta\text{-D-glucan}$ structure with different types of glycosidic bonds. These mushroom polysaccharides are different in their chemical composition depending on their molecular weight, purity and degree of branched chains within the molecules. 8

Fruits of Camu Camu and Acerola contain vitamin C, bioflavanoids, flavanois, polyphenois, anthocyanidins and other phytochemicals shown to have protective cellular effects, antioxidant activity and immunomodulatory functions, which may translate to anti-inflammatory functions.

SUMMARY

Nutrient rich diets providing antioxidants, vitamins, minerals, amino acids, phospholipids, selected plant, animal or fungus-based components and proteins, could definitely support and optimize immune cell replication, immunomodulatory functions and thus overall health status of individuals. This pilot study showed the benefit of taking a dietary supplement formulated with science-based immune supporting ingredients; a lipid vitamin C complex, tropical fruits and traditional medicinal mushrooms. The consumption of the IMMUNE*** product showed a significant increase occurring within normal ranges for healthy total White Blood cell counts and T cells. No untoward side effects were observed or reported by subjects taking the IMMUNE**** supplement.

The group supplemented with both the Laminine and the IMMUNE*** formula showed a possible enhanced effect over the IMMUNE*** treated group by increasing the B cells (highly significant) and a trend towards increasing the White Blood cells (P=.076). The B cell population represents the largest subset of lymphocytes with their primary function to recognize foreign material and produce and secrete antigen specific antibodies. No untoward side effects were observed or reported in the subjects taking IMMUNE*** with laminine

This pilot, proof of concept study shows an indication that the IMMUNE*** product is quite effective in supporting White Blood cell and T cell generation within the normal healthy ranges. In addition, Laminine and IMMUNE*** supplementation together showed an additional positive effectiveness in enhancing the B cell population more than taking the IMMUNE*** supplement alone.

Based on these encouraging observations additional larger clinical trials are warranted.

ACKNOWLEDGEMENT

Wicky Suyanto is the formulator and producer of Laminine and IMMUNE*** and CEO of LifePharm Inc. Lake Forest CA.

REFERENCES

- Langley PC, Pergolizzi JV, Taylor R, Ridgway JD. Antioxidant and Associated Capacities of Camu Camu (Myrciaria dubia): A Systemic Review. The Journal of Alternative and Complementary Medicine, Vol 21; No. 1, 2015,8-14.
- 2. Lajous M, Rossignol E, Fagherazzi G, Perquier F, Scalbert A., et al. Flavonoid intake and incident hypertension in women. *Am J Clin Nutr*, 2016 Apr;103(4):1091-8.
- 3. Janesh Pillay, Ineke den Braber, Nienke Vrisekoop, Lydia M. Kwast, Rob J. de Boer, José A. M. Borghans, Kiki Tesselaar and Leo Koenderman. In vivo labeling with 2H2O reveals a human neutrophil lifespan of 5.4 days. *Blood* 2010,116:625-627; doi:10.1182/blood-2010-01-259028.
- 4. Amagase H, Sun B, Nance DM. Immunomodulatory effects of a standardized *Lycium barbarum* fruit juice in Chinese older healthy human subjects. *J Med Food*, 2009 Oct;12(5):1159-65. doi: 10.1089/jmf.2008.0300.
- 5. Lowe GM, Gana K, Rahman KJ. Dietary supplementation with green tea extract promotes enhanced human leukocyte activity. Complement Integr Med. 2015 Dec;12(4):277-82. doi: 10.1515/jcim-2014-0042.
- Fracassetti D, Costa C, Moulay L, Tomas-Barberan FA. Ellagic acid derivatives, ellagitannins, proanthocyanidins and other phenolics, vitamin C and antioxidant capacity of two powder products from camu-camu fruit (Myrciaria dubia). Food Chem 2013;139:578– 588.
- 7. Galgani M, De Rosa V, Matarese G. T cell metabolism and susceptibility to autoimmune diseases. *Mol Immunol*. 2015 Dec;68(2 PtC):558-63. doi: 10.1016/j.molimm.2015.07.035. Epub 2015 Aug 8.
- 8. Luca Vannucci, Jiri Krizan, Petr Sima, Dmitry Stakheev, Fabian Caja, Lenka Rajsiglova, Vratislav Horak, Mustafa Saieh. Immunostimulatory properties and antitumor activities of glucans. *Int J Oncol.* 2013 Jul; 43(2): 357–364.

Study supported by a grant from LifePharm Inc.

These statements have not been evaluated by the Food and Drug Administration. This product is not intended to diagnose, treat, cure or prevent any disease.